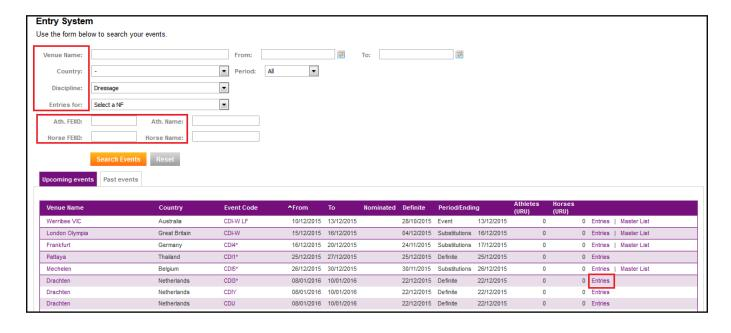
FEI Entry System - General

How to make an entry on borrowed horses in the FEI Entry System

You need to make an entry for a borrowed horse event?

- Step 1: Go to https://entry.fei.org and login with your FEI credentials.
- **Step 2:** Search for the event in which you wish to make some entries and click on **Entries** to enter the event

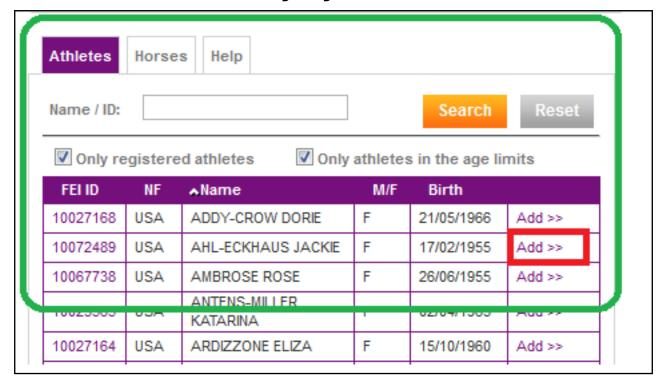


Step 3: Select the athlete you wish to add enter by clicking on **Add** in the list of Athletes.

You can search for the athlete by name or FEI ID number, the list will show only the registered athletes by default, you can use the relevant filters to find your athletes.

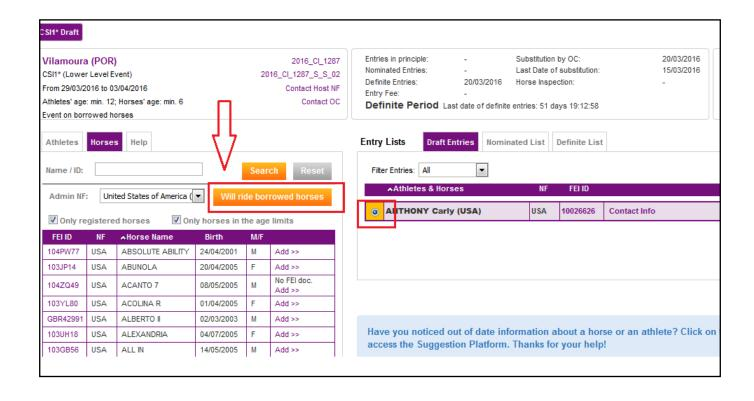
Click here to see <u>How to make an entry for an international event</u>.

FEI Entry System - General



Step 4: You move to the **Horses** tab and this is where you will have the possibility to mark that the athlete will ride a borrowed horse.

Instead of selecting a specific horse, you will click on **Will ride borrowed horses**, this will add a "horse" to the athlete.



FEI Entry System - General

Step 5: The Organising Committee will be able to assign the horses to the athletes once the draw has been done.

Unique solution ID: #1149

Author:

Last update: 2019-02-18 09:36