Jumping Invitations

How to decline my Athlete's OC invitation on the FEI Entry System

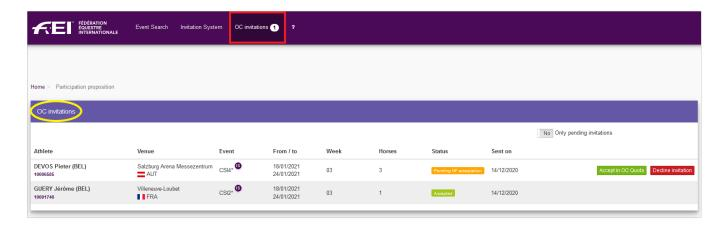
You do not want your Athlete to attend a certain Event? They will compete as part of a Team at a different Event?

As a National Federation member, you can decline your Athlete's OC invitation on the FEI Entry System.

Step 1: Go to https://invitation.fei.org and login with your FEI ID number and password.

Step 2: In the top menu bar, click on OC invitations

You will see all the OC invitations that have been sent by different Organising Committees to your Athletes.



Step 3: If your Athlete has already confirmed the OC invitation, the status will be **Pending NF acceptation**.

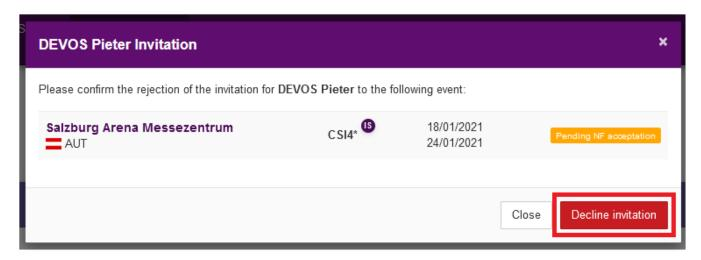
If you would like to decline this invitation, click on **Decline invitation**.



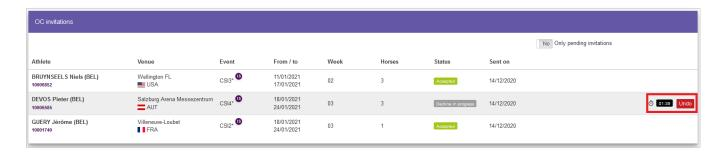
Step 4: This will open a pop-up window to confirm you wish to decline this invitation, click on **Decline invitation**

Page 1 / 2

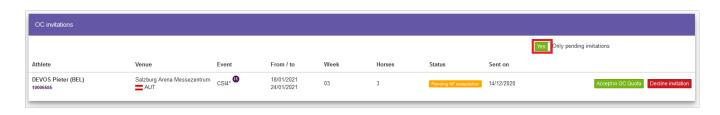
Jumping Invitations



Step 5: Once the OC invitation is declined, you have 2 minutes to cancel the action you just made, if perhaps you made a mistake. If you don't wish to decline, click on **Undo** on the right hand side.



Please Note: It is possible to filter the main list of Athletes to only see the pending invitations by using the toggle button **Only pending invitations**.



Unique solution ID: #1209

Author:

Last update: 2020-12-17 11:02