How to fill in the Endurance Technical Delegate Report

You need to fill in an Endurance report online? You were the Technical Delegate at a CEI Event?

You have received the notification that says you must fill in your Endurance report online?

Please refer to the guidelines below which outline the relevant steps you need to follow to submit your report.

Please make sure you are connected to the internet when you complete your Endurance report.

Please note: the Person Injury Report for Endurance is integrated into the Endurance Technical Delegate Report

Step 1: Go to https://forms.fei.org and login with your FEI ID number and password.

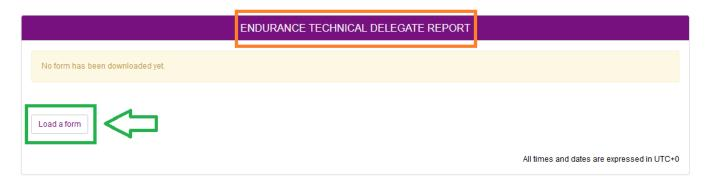
If you can't remember your FEI ID number, click here to see "How to find my FEI number."

Once you are logged in, you will see the word **Online** and your name in the top right corner.



Step 2: You will land on the FEI Forms homepage.

Scroll down to the relevant report section and click on **Load a Form**.

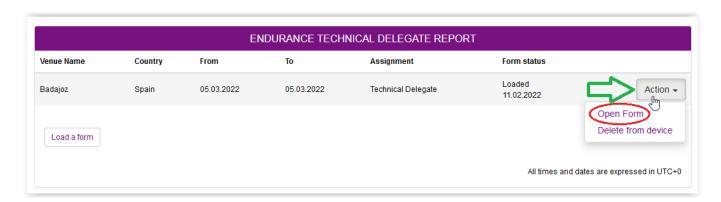


Step 3: You will see all your reports, past and upcoming - scroll to find the one you are looking for and click on **Download.**

ENDURANCE TECHNICAL DELEGATE REPORT						
Venue Name	Country	From	То	Person	Assignment	Form status
Carmona	ESP	16.04.2021	18.04.2021	Rafael GARRIDO FERNANDEZ (10064864)	Technical Delegate	Download
Olost	ESP	29.04.2021	02.05.2021	Rafael GARRIDO FERNANDEZ (10064864)	Technical Delegate	Download
Sant Boi de Lluçanès	ESP	12.07.2021	14.07.2021	Rafael GARRIDO FERNANDEZ (10064864)	Technical Delegate	Download
Vallgorguina	ESP	05.02.2022	05.02.2022	Rafael GARRIDO FERNANDEZ (10064864)	Technical Delegate	Download
Badajoz	ESP	05.03.2022	05.03.2022	Rafael GARRIDO FERNANDEZ (10064864)	Technical Delegate	Download
La Bajura	CRC	18.03.2022	20.03.2022	Rafael GARRIDO FERNANDEZ (10064864)	Technical Delegate	Download

Step 4: From your **Form List** page, you will be able to open the relevant form to start filling in your report.

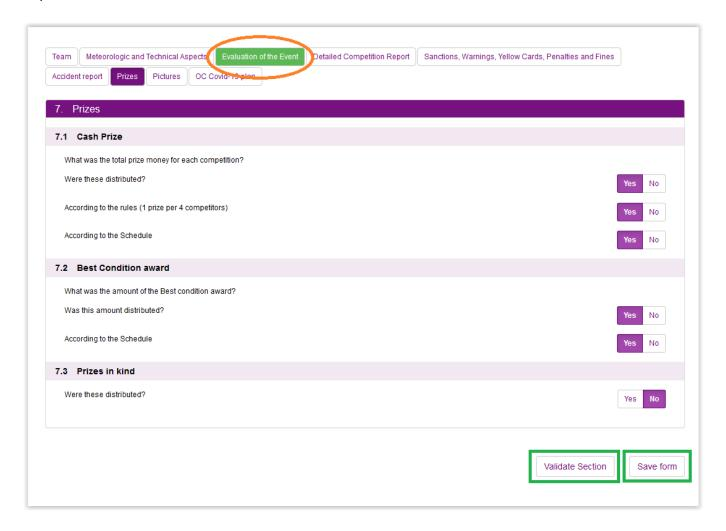
Click on Action - Open Form.



Step 5: Go through each section, filling in the relevant information that the report requests.

Once you have finished a page, please click on **Save Form** and **Validate Section**.

This will mark the section as **Validated**, all sections must be validated for the report to be submitted to the FEI.



Step 6: Certain sections have the possiblity to upload pictures and photos to accompany your report.

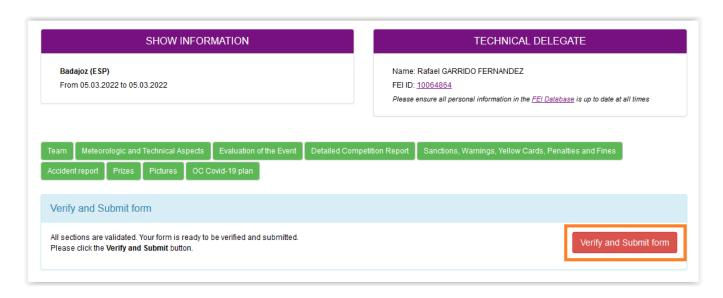
You can upload files from your computer using the **Browse Files** option or use the **Drag&Drop** tool.



Step 7: Once you have filled in the entire report and all sections are validated you can submit the report to the FEI.

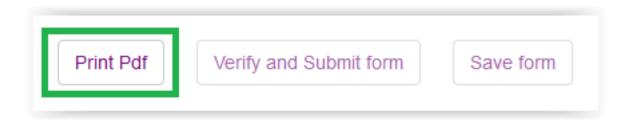
Please note: The submission of the report is final, no changes can be made to the online report once submitted.

Click on **Save Form** and then **Verify and Submit Form** and follow the steps to confirm the submission.



You will receive an email to confirm that you have submitted your report correctly.

Step 8: Once submitted, You can download a version for your records by clicking on **Print PDF**.



For any technical assitance on the FEI Forms platform, please contact: forms@fei.org

For any Endurance related queries, please contact: endurance@fei.org

Unique solution ID: #1264

Author:

Last update: 2022-05-18 09:58