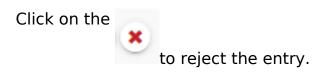
FEI Entry System for Jumping How to reject entries on the new version of the FEI Entry System

You need to reject an entry for your event as they were not invited?

Your event is full so you can no longer accept further entries?

Step 1: Connect to the FEI Entry System (https://entry.fei.org) with your FEI credentials and search for your event and the entry in question.



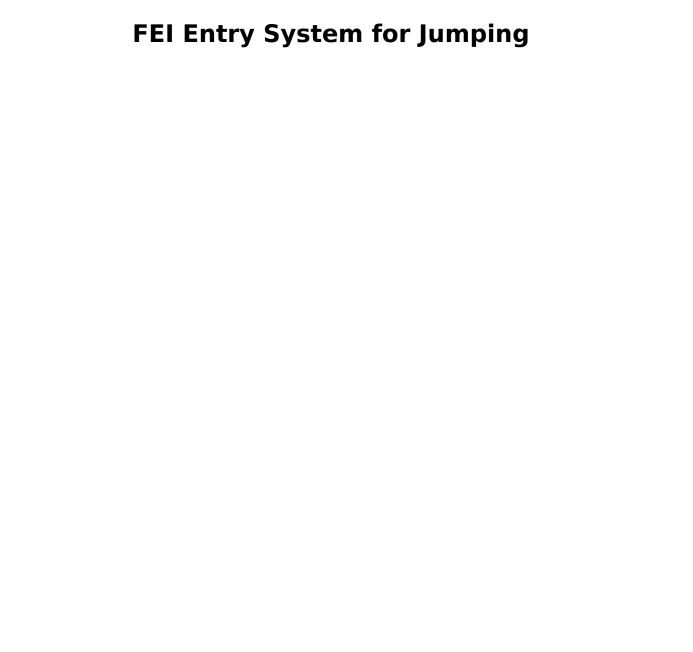
Step 2: Select a reason for rejecting the entry, either from the list of options or add a personalised message by choosing **Other**.

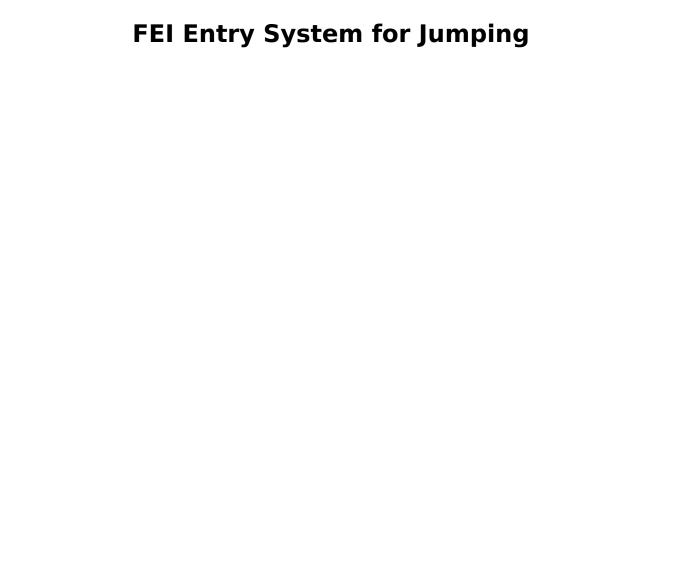
Step 3: The entry is then rejected, the athlete and National Federation are notified and you can see this on your list of entries.

	ALABDULKARIM Tamim (KSA)		
		DAGERAAD 104V08-01 (19v) & 01 event is full - Sorryl	CSI1*
ı	Athlete ▼		

Step 4: If you wish to cancel the rejection, perhaps you now have space at your event or you made a mistake, this is possible and the athlete/NF will be notified accordingly.

Click on Athlete - Cancel rejection or Horse - Cancel rejection





FEI Entry System for Jumping

The entry will return to pending status for you to then accept.

Please note: entries can be rejected per athlete or per horse. If you reject the athlete, you are rejecting all horses for this athlete.

If you only want to reject one or two horses, then you need to reject "per line" on the FEI Entry System.

Unique solution ID: #1153

Author:

Last update: 2019-07-29 11:40